# ChemComm

## COMMUNICATION

Check for updates

Cite this: Chem. Commun., 2018, 54, 11805

Received 13th August 2018, Accepted 25th September 2018

DOI: 10.1039/c8cc06612d

rsc.li/chemcomm

### Methanol as hydrogen source: transfer hydrogenation of aromatic aldehydes with a rhodacycle<sup>†</sup>

Ahmed H. Aboo, Elliot L. Bennett, D Mark Deeprose, Craig M. Robertson, Donathan A. Iggo and Jianliang Xiao \*

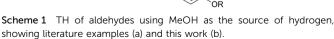
A cyclometalated rhodium complex has been shown to perform highly selective and efficient reduction of aldehydes, deriving the hydrogen from methanol. With methanol as both the solvent and hydrogen donor under mild conditions and an open atmosphere, a wide range of aromatic aldehydes were reduced to the corresponding alcohols, without affecting other functional groups.

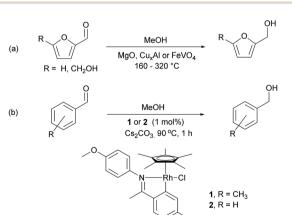
Reduction of carbonyl compounds is one of the most fundamental synthetic transformations in both the chemical and pharmaceutical industries.<sup>1,2</sup> Often, the reaction is performed using economic but highly hazardous hydrogen gas, or alternatively using stoichiometric amounts of the reducing agent NaBH<sub>4</sub>.<sup>1,3</sup> Carbonyls such as ketones and aldehydes can also be readily reduced *via* transfer hydrogenation (TH), where hydrogen sources other than H<sub>2</sub> are used. Whilst a number of organic compounds have been used as a hydrogen equivalent, isopropanol and formic acid are the most widely used for the TH of carbonyl and related functionalities.<sup>4,5</sup> In sharp contrast, methanol has only been sporadically explored as a hydrogen source in such TH reactions.<sup>5</sup>

Methanol is considered one of the most important sources of energy for the future, due to its excellent hydrogen carrier ability (about 12.5 wt% hydrogen).<sup>6,7</sup> With a global production capacity of *ca.* 110 million metric tonnes a year,<sup>8</sup> methanol is of low cost and abundantly available. It is easy to handle and in fact has been referred to as "the safest source of hydrogen".<sup>9</sup> However, in comparison with iPrOH, MeOH is thermodynamically more difficult to undergo dehydrogenation to afford H<sub>2</sub> or metal hydride for TH.<sup>10</sup> In addition, its use in TH can be limited by its poisoning of catalysts through carbon monoxide generated from decarbonylation. Consequently, its use in TH reactions has been much less documented. Examples are known of the TH of C=C double bonds in  $\alpha$ , $\beta$ -unsaturated enones,<sup>11,12</sup> alkenes and alkynes,<sup>13</sup> and ketones,<sup>14</sup> with ruthenium, rhodium, iridium or nickel complexes as catalysts. With these catalysts, high temperatures (120–180 °C) are generally necessary to drive the TH.

Methanol has been even less explored as a hydrogen source for the TH of aldehydes. Apart from the challenges mentioned, the product of this transformation, a primary alcohol, is expected to be dehydrogenated more favourably than MeOH. Encouraging for biomass valorisation, the last a few years have witnessed methanol being explored as a hydrogen donor for the hydrogenation of furfurals with heterogeneous catalysts, albeit at relatively high temperatures (Scheme 1).<sup>15–17</sup> For instance, MgO was shown to catalyse the reduction of furfural at 160  $^{\circ}$ C *via* a Meerwein– Ponndorf–Verley pathway. However, under such conditions the yield of the TH of benzaldehyde was low.<sup>15</sup>

Herein, we report that the cyclometalated rhodium complexes shown in Scheme 1, particularly 2, readily allow for the chemoselective TH of aromatic aldehydes under mild conditions, with MeOH as both the hydrogen donor and solvent. In recent years, we have disclosed a series of cyclometalated iridium–imino complexes,







**View Article Online** 

Department of Chemistry, University of Liverpool, Liverpool, L69 7ZD, UK. E-mail: jxiao@liv.ac.uk; Fax: +44 (0)151-7943588

<sup>†</sup> Electronic supplementary information (ESI) available: Experimental procedures and compound characterization data. CCDC 1851386. For ESI and crystallographic data in CIF or other electronic format see DOI: 10.1039/c8cc06612d



Fig. 1 Single crystal X-ray structure of the rhodium complex 2. Selected bond distances (Å): Rh1–C3 2.019(4); Rh1–N1 2.102(3); Rh1–Cl1 2.416(10); average Rh1–Cp\* 2.199(9). Selected bond angles (°): Cl1–Rh1–N1 89.66(9); Cl1–Rh1–C3 87.02(5); N1–Rh1–C3 78.71(15).

or iridacycles, which catalyse a wide range of reactions including TH of carbonyls with formic acid as the hydrogen donor.<sup>18–20</sup> The promising performance of these complexes along with their air and moisture stability, combined with their facile preparation, led us to explore the efficacy of the analogous rhodacycles towards TH reactions. The rhodacycles **1** and **2** were prepared similarly to the related iridacycles (see ESI† for details). The structure of **2** was confirmed by X-ray diffraction (Fig. 1. See ESI† for more details including CCDC.).

We initially explored the possibility of catalysing the TH of 4-nitrobenzaldehyde using MeOH with rhodacycle **1** (Table 1). As can be seen, the TH of 4-nitrobenzaldehyde proceeded only insignificantly in refluxing MeOH (entry 1). However, upon addition of a base, a significantly higher conversion to the corresponding benzyl alcohol was observed, with  $Cs_2CO_3$  being most effective (entries 2–7). Thus, using catalyst **1** in refluxing MeOH, the aldehyde was reduced in 60% conversion in the presence of 1 equivalent of  $Cs_2CO_3$  in 1 h reaction time (entry 7).

The hydroxy-functionalised rhodacycle 2 is more efficient. Under these same reaction conditions, a full conversion of the aldehyde was observed, with no need for an inert gas atmosphere (entry 8). Reducing the amount of base to 0.5 equivalent

Table 1         Optimising reaction conditions for the TH of aldehydes									
O <sub>2</sub> N Cat. (mol%) Base (eqv.) Solvent, 90 °C, 1					ОН				
Entry <sup>a</sup>	Catalyst	Cat. (mol%)	Solvent	Base (eq.)	Conversion <sup><math>b</math></sup> (%)				
1	1	1	MeOH	_	6				
2	1	1	MeOH	$NaHCO_3(1)$	40				
3	1	1	MeOH	$Na_2CO_3(1)$	42				
4	1	1	MeOH	NaOAc (1)	43				
5	1	1	MeOH	NaOH (1)	46				
6	1	1	MeOH	$K_2CO_3(1)$	50				
7	1	1	MeOH	$Cs_2CO_3(1)$	60				
8	2	1	MeOH	$Cs_2CO_3(1)$	100				
9	2	1	MeOH	$Cs_2CO_3(0.5)$	100				
10	2	1	MeOH	$Cs_2CO_3(0.2)$	83				
11	2	0.5	MeOH	$Cs_2CO_3(0.5)$	70				
12	2	1	EtOH	$Cs_2CO_3(0.5)$	20				

 $^a$  Reaction conditions: aldehyde (0.25 mmol), catalyst and base in solvent (1.5 mL), stirred at 90  $^\circ \rm C,$  1 h.  $^b$  Determined by  $^1\rm H$  NMR.

showed no visible effect under the conditions used. However, further lowering adversely affected the TH (entry 10), and a similar observation was made when the catalyst loading was reduced (entry 11).<sup>21</sup> Surprisingly, the catalyst appears to be more effective towards transferring hydrogen from MeOH to the aldehyde than from the thermodynamically more favourable EtOH (entry 12).<sup>22</sup> The lower hydrogen donating ability of EtOH is surprising and the reason is not immediately clear. However, introduction of the EtOH dehydrogenation product acetaldehyde (14  $\mu$ L, one equivalent) inhibited considerably the TH in MeOH (50% instead of 100% conversion in 1 h), indicating MeCHO may exert some poisoning effect on 2.

Using catalyst 2 under the optimised conditions (entry 9, Table 1), a wide variety of aromatic aldehydes were reduced with MeOH to the corresponding benzyl alcohols in high yields in the open air (Table 2). As can be seen, the substituent on the aryl ring, be it electron donating or withdrawing, appears to have an insignificant effect on the yields during the 1 h reaction. Of practical significance is that various substituents, including nitro, halides and acetyls, were tolerated, and the yield of the product does not vary considerably with the position of substitution, e.g. para vs. ortho (entries 1 & 3; 13 & 15; 17 & 19). Heterocyclic aldehydes, both electron rich and poor, are also viable substrates (entries 4, 5, 8, 9, 34 & 35). Similarly, aliphatic aldehydes (entries 36 & 37) and unsaturated aldehydes (entries 38, 39 & 40) were reduced with high yields. Notably, the C=Cbonds in the latter were reduced as well, and the platform molecule hydroxymethylfurfural was readily reduced with methanol under such mild conditions.

To demonstrate the application potential of this catalysed TH, the model reaction shown in Table 1 was scaled up, using 1 g of 4-nitrobenzaldehyde. The substrate was reduced efficiently to give the corresponding alcohol in 87% isolated yield.

On the basis of our previous study of iridacycle-catalysed TH with formic acid and related literature,<sup>23,24</sup> a proposed catalytic cycle for the TH of aldehydes with MeOH is shown in Scheme 2. In the presence of the base, methanol substitution of the chloride in 2 leads to the formation of the methoxide complex  $\mathbf{A}$ ,<sup>25</sup> from which  $\beta$ -hydrogen elimination takes place presumably *via* the transition state shown, affording the Rh–H species **B** while releasing formaldehyde as a co-product. Hydride transfer from **B** to the aldehyde substrate leads to the alkoxide **C**, a reaction similar to the reverse reaction of methanol dehydrogenation, *i.e.* **B** plus formaldehyde to give **A**. Judging from the distance of chloride to the hydroxyl oxygen (Cl1…O1: 5.71 Å) in complex 2 (Fig. 1), it is unlikely that the hydroxyl group in the ligand could participate in the transition state of hydride formation or transfer *via* hydrogen bonding, although it may become possible if MeOH is involved.<sup>26</sup>

To gain support for the suggested mechanistic pathway, dimedone (5,5-dimethyl-1,3-cyclohexanedione) was treated with MeOH under the same optimised conditions, but without an aldehyde substrate. The formation of the expected condensation product confirms formaldehyde being produced during the TH (eqn (1); also see ESI†).<sup>27,28</sup>

To demonstrate that methanol was the primary and only source of hydrogen during the TH, the reaction was repeated

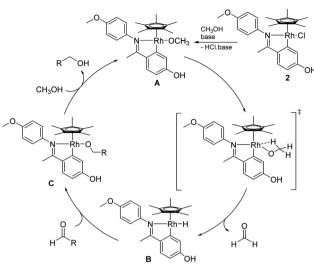
 Table 2
 Transfer hydrogenation of aldehydes under optimised conditions

Table 2 (continued)

	Cs2C0 R MeOH (1.1	1	
Entry <sup>a</sup>	Substrate	Product	Yield <sup>b</sup> %
1	O <sub>2</sub> N O	O <sub>2</sub> N OH	90
2	O <sub>2</sub> N O	O <sub>2</sub> N OH	85
3		OH NO <sub>2</sub>	91
1	CI	CI	85
5	Br	Br	82
6		ОН	83
7		ОН	88
8		ОН	81
9	N CI	N CI	87
10	0	ОН	85
11		€ C C C C	73
12		ОСОН	76
13	CL	ОН	87
14	CI	СІОН	89
15	CI O	СІ	79
16	Br	Вг	66
17		ОН	82
18	-0	ОСОН	83
19	0	ОН	71
20		ОСТОН	85
21		ОН	78

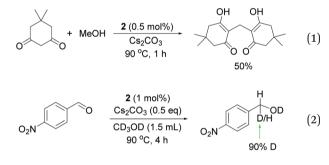
	R	2 (1 mol%) Cs <sub>2</sub> CO <sub>3</sub> (0.5 eqv.) MeOH (1.5 mL), 90 °C, 1 h	
ntry <sup>a</sup>	Substrate	Product	Yield <sup>b</sup> %
	CI		82
	CI	о сі	84
ŀ	O CI	бо сі	74
i	-0	Br - Br	63
5	F	сі Сі	80
,			88
1	F	бо С С С С С С С С С С С С С С С С С С С	73
)	Ţ	О	66
)		По с он	74
-	O E	о о о о о о о о о о о о о о о о о о о	73
2		о Сон	79
		По Состон	70
ŀ		о Луон	61
i	но	О НООН	82
<b>i</b>	$\bigcirc$	ПО СТОН	79
,		ОН	82
:		О	83
)	$\bigcirc$	О	89
)		О	85

 $^a$  Reaction conditions: aldehyde (0.25 mmol), catalyst 2 (0.0025 mmol), Cs<sub>2</sub>CO<sub>3</sub> (0.125 mmol) and MeOH (1.5 mL), stirred at 90 °C, 1 h.  $^b$  Yield of isolated product.



Scheme 2 Proposed catalytic cycle for the transfer hydrogenation of aldehydes.

with deuterated methanol ( $CD_3OD$ ). As shown by <sup>1</sup>H NMR (see ESI<sup>†</sup>), the benzyl alcohol contained 90% deuterium (relative to full mono-deuteration) at the benzylic position, showing that methanol acts as the hydrogen donor, as illustrated in eqn (2).



In conclusion, we have developed, to the best of our knowledge, the first examples of high-yielding TH of various aldehydes using methanol as both the hydrogen source and solvent under moderate conditions, necessitating no inert atmosphere or special equipment. The rhodium catalyst showed high chemoselectivity towards the reduction of aldehydes in the presence of different functional groups, allowing further transformations to be performed.

We thank The Higher Committee for Education Development in Iraq (D-11-682) for financial support.

#### Conflicts of interest

There are no conflicts of interest to declare.

#### References

- 1 R. A. W. Johnstone, A. H. Wilby and I. D. Entwistle, *Chem. Rev.*, 1985, 85, 129–170.
- 2 J. Magano and J. R. Dunetz, Org. Process Res. Dev., 2012, 16, 1156-1184.
- 3 N. M. Yoon, Pure Appl. Chem., 1996, 68, 843-848.
- 4 (a) G. Zassinovich, G. Mestroni and S. Gladiali, Chem. Rev., 1992, 92, 1051–1069; (b) T. Ikariya and A. J. Blacker, Acc. Chem. Res., 2007, 40, 1300–1308; (c) T. C. Johnson, W. G. Totty and M. Wills, Org. Lett., 2012, 14, 5230–5233; (d) R. J. Wakeham, J. A. Morris and J. M. J. Williams, ChemCatChem, 2015, 7, 4039–4041; (e) R. Wang, Y. Tang, M. Xu, C. Meng and F. Li, J. Org. Chem., 2018, 83, 2274–2281; (f) J. Song, Z. Xue, C. Xie, H. Wu, S. Liu, L. Zhang and B. Han, ChemCatChem, 2018, 10, 725–730.
- 5 D. Wang and D. Astruc, Chem. Rev., 2015, 115, 6621-6686.
- 6 C. E. Taylor, B. H. Howard and C. R. Myers, *Ind. Eng. Chem. Res.*, 2007, **46**, 8906–8909.
- 7 Y. Shen, Y. Zhan, S. Li, F. Ning, Y. Du, Y. Huang, T. He and X. Zhou, *Chem. Sci.*, 2017, **8**, 7498–7504.
- 8 The Methanol Industry|Methanol Institute, http://www.methanol.org/ the-methanol-industry/, accessed July 2018.
- 9 E. migiera, J. Kijeński, O. Osawaru, A. Zgudka and A. R. Migdał, *Chemik*, 2013, **67**, 502–513.
- 10 R. H. Crabtree, Chem. Rev., 2017, 117, 9228-9246.
- 11 T. A. Smith and P. M. Maitlis, J. Organomet. Chem., 1985, 289, 385-395.
- 12 N. Castellanos-Blanco, M. Flores-Alamo and J. J. García, Organometallics, 2012, **31**, 680–686.
- 13 K. Tani, A. Iseki and T. Yamagata, Chem. Commun., 1999, 1821-1822.
- 14 J. Campos, L. S. Sharninghausen, M. G. Manas and R. H. Crabtree, Inorg. Chem., 2015, 54, 5079–5084.
- 15 T. Pasini, A. Lolli, S. Albonetti, F. Cavani and M. Mella, *J. Catal.*, 2014, 317, 206–219.
- 16 J. Zhang and J. Chen, ACS Sustainable Chem. Eng., 2017, 5, 5982–5993.
- 17 L. Grazia, D. Bonincontro, A. Lolli, T. Tabanelli, C. Lucarelli, S. Albonetti and F. Cavani, *Green Chem.*, 2017, **19**, 4412–4422.
- 18 C. Wang and J. Xiao, Chem. Commun., 2017, 53, 3399-3411.
- 19 Y.-M. He and Q.-H. Fan, ChemCatChem, 2015, 7, 398-400.
- 20 D. Talwar, X. Wu, O. Saidi, N. P. Salguero and J. Xiao, *Chem. Eur. J.*, 2014, **20**, 12835–12842.
- 21 Full conversion was also achieved when using  $K_2CO_3$  as the base. However, the reduction with  $Cs_2CO_3$  was slightly faster, *e.g.* 93% conversion with the latter  $\nu s$ . 85% with the former in 0.5 h under otherwise the same conditions as in Table 1 (entry 9).
- 22 G. E. Dobereiner and R. H. Crabtree, Chem. Rev., 2010, 110, 681-703.
- 23 H.-Y. T. Chen, C. Wang, X. Wu, X. Jiang, C. R. A. Catlow and J. Xiao, *Chem. – Eur. J.*, 2015, 21, 16564–16577.
- 24 R. H. Perry, K. R. Brownell, K. Chingin, T. J. Cahill, R. M. Waymouth and R. N. Zare, *Proc. Natl. Acad. Sci. U. S. A.*, 2012, **109**, 2246–2250.
- 25 J. Cheng, M. Zhu, C. Wang, J. Li, X. Jiang, Y. Wei, W. Tang, D. Xue and J. Xiao, *Chem. Sci.*, 2016, 7, 4428–4434.
- 26 G. Zhou, A. H. Aboo, C. M. Robertson, R. Liu, Z. Li, K. Luzyanin, N. G. Berry, W. Chen and J. Xiao, ACS Catal., 2018, 8, 8020–8026.
- 27 M. de, S. Ferreira and J. D. Figueroa-Villar, J. Braz. Chem. Soc., 2014, 25, 935–946.
- 28 Under the catalytic conditions (entry 9, Table 1) but in the presence of one equivalent of dimedone, the conversion of 4-nitrobenzaldehyde was reduced to 80%. The condensation product (eqn (1)) was again formed, albeit in *ca.* 20% yield, indicating the formation of HCHO during the catalysis.